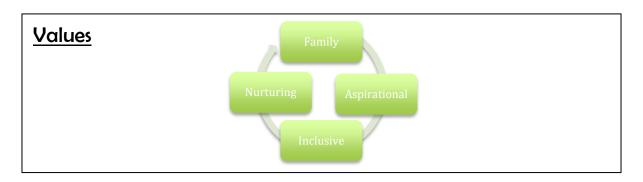


Tenterfield Nursery School

Therapeutic Approach to Behaviour Policy

Based on Model Policy	N/A
Review body:	FGB
Date issued:	Jan 2022
Review frequency:	Two years
Review Date:	Dec 2024
Target audience:	All Stakeholders



Vision

- To deliver high quality education in a supportive, caring and secure environment in which everyone is valued.
- To provide a centre for the families in our community to learn, grow and play.
- To continue to offer exceptional specialist provision for children and families with additional needs.

Tenterfield Nursery School and Day Care is committed to:

- Safeguarding and promoting the welfare of children and young people and expects all staff and volunteers to share this commitment.
- Eliminating discrimination, advancing equality of opportunity, and fostering good relations between different groups. These factors were considered in the formation and review of this policy and will be adhered to in its implementation and application across the whole school community.
- Promoting the fundamental British values of democracy, the rule of law, individual liberty and mutual respect and tolerance of those with different faiths and beliefs: any school member or visitor expressing opinions contrary to fundamental British Values, including 'extremist' views, will be actively challenged.

Contents



- 1. Statement of intent
- 2. Aims
- 3. Roles, Responsibilities Expectations
- 4. Training
- 5. Therapeutic Approach to Behaviour Policy in practice
 - 5.1 Therapeutic Approach to Behaviour principles and strategies
 - 5.2 Physical Contact with children
 - 5.3 Working with Parents
- 6. Anti-bullying procedure
- 7. Complaints

Appendices

- A. Inclusion Model
- B. ABCCD Observations
- C. Anxiety Mapping
- D. Roots and Fruits
- E. Risk Reduction Plan

1. Statement of intent

At Tenterfield Nursery we believe that children flourish when their personal, social and emotional needs are met and where there are clear, consistent and developmentally appropriate expectations for their behaviour.

2. Aims

- To promote the development of children's personal, social and emotional development which is a fundamental aspect of our curriculum and runs through and supports learning in all other areas (of the EYFS).
- To develop a consistent approach to supporting the development and learning of pro-social behaviour throughout the setting.
- To promote understanding of the principle that all behaviour is communication.
- For all children to be in an environment where they feel safe and cared for and are able to thrive and learn.
- We aim to teach children to behave in pro-social ways and to understand the rights and needs of others.
- To develop respect and tolerance of others irrespective of gender, race, disability, religion or race.
- We will work in partnership with parents/carers in supporting children's personal, social and emotional development.
- We will work with other agencies, where appropriate, to ensure that a child or family receive the best and most relevant support for their needs.

3. Roles, Responsibilities and Expectations

The Headteacher and nursery teachers must:



- keep up to date with legislation, research and thinking on promoting positive behaviour and responding to children's behaviour where it may require additional support.
- access relevant sources of expertise on promoting positive behaviour.
- ensure that all staff have relevant in-service training on promoting positive behaviour and keep a record of staff attendance at this training.

All staff and volunteers have a responsibility for supporting personal social and emotional development including issues concerning behaviour.

- We familiarise new staff, students and volunteers with the setting's behaviour policy and its guidelines as part of their induction process.
- We expect all adults in the setting to respect this policy and apply the guidelines consistently.
- We expect all adults to provide a positive model of behaviour by treating children, parents and one another with friendliness, care and courtesy.

Parents are expected to:

- support their child's learning and development, and co-operate with the school, as set out in the Home School Agreement, and support staff in our expectations for behaviour within the setting as set out in this policy.
- We recognise that codes for interacting with other people vary between cultures and require staff, students, and volunteers to be aware of, and respect, those used by members of the setting.

4. <u>Training</u>

All staff receive training in how to support and nurture pro-social behaviour. This training includes:

- The Virtual Schools Attachment and Trauma informed Toolkit
- Therapeutic Approaches to Behaviour (TAB) modules which have been developed collaboratively with Herts STEPS to promote Therapeutic Approaches to Behaviour specific to Early Years.
- 5. Therapeutic Approach to Behaviour Policy and principles in practice
- 5.1 Therapeutic Approach to Behaviour principles and strategies
 - We expect all staff to promote prosocial behaviour and manage anti-social, difficult or dangerous behaviour by trying to gain an understanding of the function of the behaviour and what the behaviour is communicating and why it is occurring.
 - All staff should focus on de-escalation and preventative strategies rather than focusing solely on reactive strategies.
 - We expect everybody to listen to children.
 - We expect everybody to speak to children with a positive tone.
 - We acknowledge and label children's feelings to help them describe and understand how they are feeling.
 - We support each child in developing a sense of belonging in our group, so that they feel valued and welcome.
 - We support each child in developing self-esteem, confidence and feelings of competence.



- We praise and acknowledge desirable behaviour such as kindness and willingness to share as a way of encouraging all children to develop these behaviours.
- We have a thorough induction system when children first start at Nursery to ensure they understand the expectations of the setting and how to use the equipment safely.
- We support our communication with children visually using Makaton signing and symbols, to help express feelings and desired behaviour.
- Throughout the whole Nursery curriculum, we model and scaffold positive interactions between children and explicitly teach social communication strategies, social negotiation skills and foster empathy between children.
- We recognise that children will be at different stages of their social development and when necessary, staff may take small groups of children for more intense modelling of specific social interaction strategies individually or in pairs.
- We use language that focuses on the desired behaviour rather than the negative e.g. "Please remember to have kind and gentle hands when you are playing with your friends."
- We look for the positives and praise and reward appropriate behaviour.
- Routines in the Nursery are consistent and predictable. They will be supported visually. Where possible, children will be pre-warned and prepared for any changes in routine.

Dealing with conflicts

- We expect all staff, students and volunteers to use positive strategies for handling
 any conflict or undesired behaviour by helping children find solutions in ways which
 are appropriate for the children's ages and stages of development.
- In dealing with children in conflict adults will:
 - Focus on de-escalation and intervention at the earliest possible opportunity to avoid a crisis or more challenging situation.
 - Solutions will follow the de-escalation script:
 - 1. Child's name
 - 2. Acknowledgement of feelings and "It looks like you are feeling cross, am I right?"
 - 3. Defining the problem "I wonder if it is because you would like a turn with the car?"
 - 4. Let the child know you are here to help.
 - 5. Encourage the child to talk and you will listen.
 - 6. Explanation as to what was not acceptable, "I can see that you would like a turn but pushing is not kind and it hurts"
 - 7. Finding a solution and supporting putting it into practice "Come with me and let's use your words to ask for a turn, say 'can I have a turn please?" or "When you are ready, let's see if we can find another car so that you can be with your friends and play together."
 - 8. Reflect back how they feel and what happened "It looks like you are feeling better now...when you used your words, we could help you have a turn."
- We use Makaton, symbols or drawings to support our communication and explanations to children when talking to them about their behaviour.
- We help a child to understand the effect that their hurtful behaviour has had on another child; we do not force children to say sorry but encourage this where it is clear that they are genuinely sorry and wish to show this to the person they have hurt.

Consequences



- Logical consequences may be used that directly relate to the children's actions.
- They will take the form of Protective Consequences (removal of freedom to manage harm) and Educational Consequences (the learning, rehearsing, or teaching so the freedom can be returned) e.g., throwing sand in faces will result in removal from the sand and the modelling of skill to play in the sand before returning to the play independently.

Managing a crisis

- All staff need to feel that they are able to manage difficult or dangerous behaviour, and to have an understanding of what these behaviours might be communicating.
- When children are in crisis or experiencing strong and overwhelming emotions, we understand that they need time and a safe space to become calm and regulated enough to engage in communication with an adult. Adults will use minimal language and the phrase "Stop, breathe, tell me what the problem is, I can help you." This will be supported visually, and an adult will help the child find a safe space, such as 'a nest' area to be alone or engage in co-regulation/regulation activities/techniques.
- We use observations to help us understand the cause and to look for patterns in children's behaviour and decide how to respond appropriately. This may include involving professionals from other agencies using analysis activities such as:
 - the Inclusion model (see appendix A)
 - ABCCD (Antecedent, Behaviour, Consequence, Communication, Do differently?) observations (see appendix B)
 - Anxiety Mapping (see appendix C)
 - Roots and Fruits (see appendix D)
 - development of a risk reduction plan management plan (see appendix
 E). This will be developed collaboratively with parents and shared with all staff to ensure consistency.

Reflect, Repair and Restore/Rebuild

- Emotional recovery and reflect, repair and restore are two essential stages following any harmful behaviour or following a situation that has involved managing difficult or dangerous behaviour.
- All people affected by an incident need space to re-visit the experience by retelling and exploring the story with a changed set of feelings.
- During the incident, behaviour may be influenced by anger, frustration or disappointment etc. The purpose of reflect, repair and restore is to re-visit the experiences with each individual once calm, relaxed and reflective.
- It is essential that everybody involved in a harmful incident is given time to recover before the process of reflect, repair and restore can begin.
- A restorative approach:
 - Focuses on harm that has been done
 - How the harm can be repaired
 - Looks at experiences, feelings and needs
 - Plans to ensure conflict is less likely to happen in the future
- Adults will draw pictures and cartoon-style comic strips to support their communication with children during this process.

5.2 Physical Contact with children



- Staff use professional knowledge and judgement in situations involving physical contact with children. Working with such young children means that physical contact can occur in a variety of circumstances e.g., comforting a distressed child, holding a hand on a walk, giving a child a 'side on' cuddle as a means of praise.
- In all situations where physical contact takes place staff will consider the child's age and level of understanding, the child's individual characteristics, health and history and the location.
- Adults will only pick up children in circumstances where deemed necessary, e.g., to remove a child from danger. If a child is likely to be at risk from harm if staff do not physically intervene, staff will take action. The action that will be taken will be dependent on the risk assessment that is made at the time. Staff will record the use of physical interventions and ensure the Headteacher is informed. Details of such an event are recorded on CPOMS (Online record keeping tool).
 Parents/Carers will be informed.
- Children may be removed from a group or activity if their behaviour is difficult or dangerous. It may sometimes be necessary to remove the group rather than the child to avoid undue physical force. Staff will support children to understand how to make positive pro-social choices for their behaviour/communication in the future.
- More disruptive or challenging situations will be brought to the attention of the Headteacher/SENCO.
- Adults must be mindful of not isolating themselves with a child when unacceptable behaviour is being dealt with to protect themselves from allegations of malpractice.

5.3 Working with Parents

- We work in partnership with children's parents to address reoccurring difficult or dangerous behaviour to try and identify what the child is trying to communicate and to look for possible unmet needs. Parents are regularly informed about all aspects of their children's behaviour by their keyperson.
- We will make every effort to discuss with parents any significant incidents that
 occur on the same day and to work together with them to address any issues to
 try and prevent incidents such at this reoccurring.
- Difficult and dangerous incidents that are intentional will be logged on CPOMS and parents will be informed of the circumstances of what has occurred.
- When difficult or dangerous behaviour becomes problematic, we work with parents to identify the cause and find a solution together.

6. Anti-bullying procedure

- Bullying behaviour has four key aspects:
 - It's hurtful
 - It's intentional
 - It's repetitive
 - It involves a power imbalance
- The definition of bullying, which requires all these elements to be present, is very important to understand when assessing the difference between relational conflict where there is a 'falling out' between individuals and when it tips the balance to bullying. A child who is bullying has reached a stage of cognitive development where he or she is able to plan to carry out a premeditated intent to cause distress to another. This could be in the form of physical abuse, name calling or making threats
- We take any hurtful behaviour very seriously. In the case of serious incidents such as bullying or other abuse, or intentional aggressive and hurtful behaviour, we



make clear immediately the unacceptability of the behaviour and attitudes, by means of explanations rather than personal blame.

- If a child bullies another child or children:
 - We show the children who have been bullied that we are able to listen to their concerns and act upon them;
 - We intervene to stop the child who is bullying from harming the other child or children;
 - We explain to the child doing the bullying why her/his behaviour is not acceptable:
 - We give reassurance to the child or children who have been bullied;
 - We help the child who has done the bullying to recognise the impact of their actions;
 - We make sure that children who bully receive positive feedback for prosocial behaviour and are given opportunities to practise and reflect on their behaviour;
 - We do not label children who bully as 'bullies';
 - We recognise that children who bully may be experiencing bullying themselves, or be subject to abuse or other circumstances causing them to express their anger in negative ways towards others;
 - We discuss what has happened with the parents of the child who did the bullying and work out with them a plan for supporting their child; and
 - We share what has happened with the parents of the child who has been bullied, explaining that the child who did the bullying is being helped to adopt more pro-social ways of behaving and communicating.
- Any incidents of bullying will be recorded in the incident book using the ABCCD form (See Appendix B). Both sets of parents will be informed of the circumstances of what has occurred.
- Any incidents of bullying incidents will be logged on CPOMS and parents will be informed of the circumstances of what has occurred. It will also be reported to the LA in the annual return.
- Regular monitoring of the incident/accident books enables us to address repeated actions before they develop into regular patterns of behaviour and/or bullying.

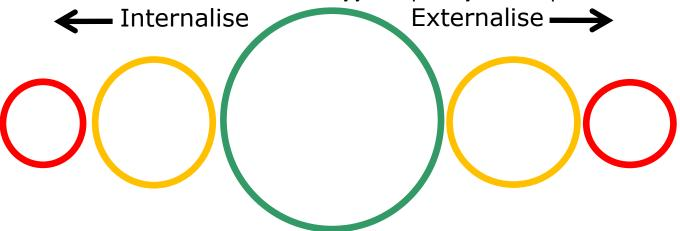
7. Complaints

- Should pupils or parents/carers be unhappy with any aspect of Tenterfield Nursery School's Therapeutic Approach to Behaviour policy or procedures they should discuss the problem with their keyworker in the first instance.
- Anyone who feels unable to talk to their keyworker or is not satisfied with their comments should ask to speak to our Headteacher or assistant Headteacher.
- In the event of a formal complaint parents/carers should follow the procedure in Tenterfield Nursery School complaints procedure.



Appendix A Inclusion Model

Add the names/initials of the children in your class/sessions to the inclusion model. Please see below for key information to support this activity from TAB Module 1. This should be the first activity you complete in your TAB Paperwork.



Remember the key points from TAB Module 1 when completing this activity.

- 1) Most students within the green will rarely need to be subject to any consequences for anti-social behaviour or any bribes in order to behave pro-socially or achieve academically, they will simply need a dynamic and engaging education experience.
- 2) The orange circle on the left represents the one or two students who may be a risk of harming themselves either physically or by withdrawing, hiding etc. These are often the very quiet or withdrawn students who can be missed from our planning as their behaviours do not trouble us. However, this group represents the students who are **internalising** their behaviour, they may have mental health issues or be experiences ACEs of some nature. Some children's internalising behaviour is masked by high academic output. It is important to try to differentiate between those internalising children who are simply quite by personality and those where it may be masking a deeper struggle.
- 3) The one or two young people in the orange circle on the right are much more noticeable as these students display behaviours that may harm others. They **externalise** their behaviour and can become a risk of harm to themselves, others and property. These students are often labelled as dangerous when the reality is more often that they are difficult for staff within the structure of the setting. Externalises are often kinaesthetic learners who become bored with the classroom environment.
- 4) Occasionally we have a young person within a group who presents a risk of harm which is far beyond that of any other student. This student, or these students (represented in red), cannot be kept safe by simply following policy and need a differentiated plan in order to be safely included.

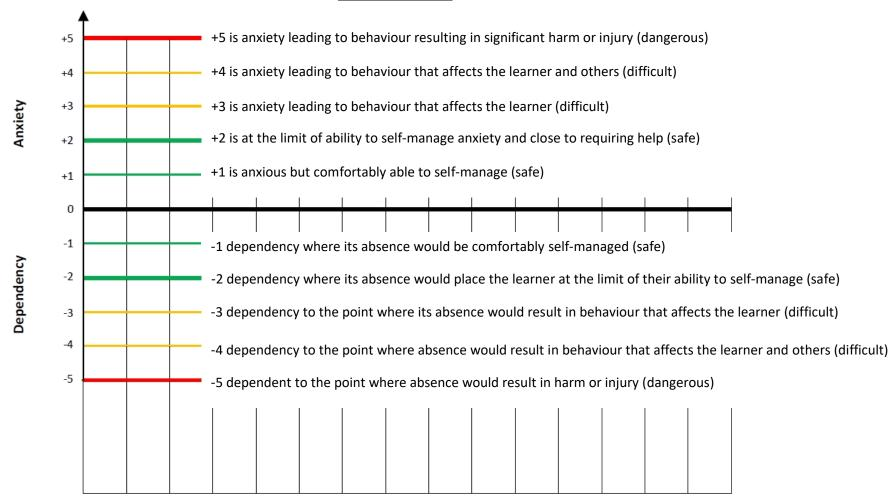


Appendix B ABCCD Observations

<u>Setting/ activity event</u>	Antecedent	Behaviour	Consequence	<u>Communication</u>	Do's/Don'ts, Do
[Describe the setting where	[Describe what happens	[Describe the	[Describe what happens as	[Describe what the child	Differently?
the behaviour occurs]	right before the behaviour	behaviour]	a Consequence of the	be trying to	[Describe your
	occurs]		behaviour]	communicate? What	action/ response.
				needs might the child	Did it help? Did it
				be trying to meet?]	hinder? What would
					you do differently?]
Example: 10:20 a.m.,	Example: 'X' was looking at	Example: 'X' runs to	Example: Other children	Example: 'X' may have	Example: 'X' may
10/3/10;	a dinosaur book. Teacher	the construction	are encouraged away	been disappointed at	need a countdown
Sofa in the reading area. 3	asks children to tidy the	toys and begins	from the area. Member of	the sudden end to an	to tidy-up time. 'X'
children on the sofa next to	classroom. Tambourine is	tipping the boxes	staff (NAME) removes the	activity he was	may have sensory
'X' sharing a book. 'X'	shaken. Class freeze before	onto the floor	remaining construction	engrossed in. 'X' may	sensitivity to
looking at his own book.	instruction.	shouting 'no no no'.	boxes and tries to distract	have found the noise of	sound/loud noises.
			'X' by offering different	the tambourine too	'X' may understand
			toys and tries to explain to	loud and a	better if transition is
			'X', "We do not tip toys	'shock'/'sensory	supported with a
			over in this classroom. You	overload'. 'X' may not	visual timetable or
			need to tidy them up".	have understood what	now/next board
				was happening with the	
				transition from playing	
				to tidy-up time.	



Appendix C Anxiety Mapping



Time of day, days of the week, supporting staff, location, activity, learning style, peers, etc

London Road, Welwyn, Hertfordshire, AL6 9JF





Difficult Behaviour (affecting others)

Difficult Behaviour (affecting self)

Limit of self-management

Comfortable self-management

Neutral

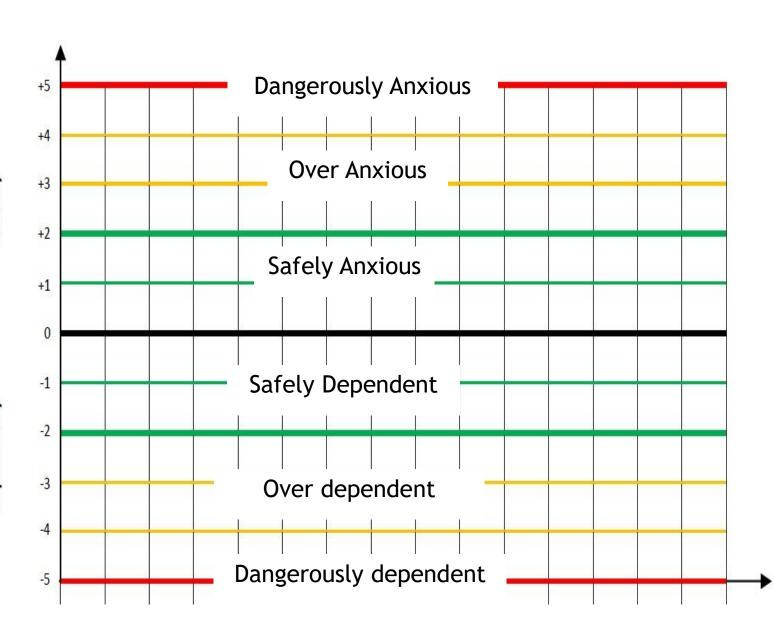
Comfortable self-management

Limit of self-management

Difficult behaviour (affecting self)

Difficult behaviour (affecting others)

Dangerous behaviours



"Working together so that everyone can shine"


London Road, Welwyn, Hertfordshire, AL6 9JF



Behaviours

Feelings

Experiences





Anti-social behaviour difficult or dangerous

Pro-social behaviour

Anti-social feelings

Pro-social feelings

Anti-social experiences (Risk factors)

Pro-social Experiences

"Working together so that everyone can shine"

London Road, Welwyn, Hertfordshire, AL6 9JF





Appendix E Risk Reduction Plan



Risk Reduction Plan

Early Years

Name DO		DOB	Date	Review Date		
Photo	Differentiated N	Differentiated Measures				
	•					
	•					
	•					
	•					
	•					
	•					
	•					
Pro-social Behavio	ours		Strategies to Respond			
•		•				
•			•			
•			•			
Difficult/Anxiety E	Behaviours		Strategies to Respond			
•			•			
•			•			
•			•			
Dangerous/Crisis I	Behaviours		Strategies to Respond			
•			•			
•		•	•			
•		•				
Debrief Notes (Re	pair, Reflect, Respond)		·			



Guidance

Differentiated Measures

Differentiated measures

E.g.

Now and next timetable Jobs/responsibilities -Small withdrawal groups

Time with a TA/Teacher/caretaker

Rotation activities Differentiated curriculum

Sensory circuits

Designated self-directed time/activities

Forest school

Intervention withdrawal group
Comic strip conversations

Symbols Activities Tasks

All the activities above need to be explained in detail as the 'job description' for how staff should deliver them, and should be clear unambiguous descriptions: -

Times

Planned scripts
Planned activities
Who is doing what?
When are they doing it?
Where are they doing it?
How long are they doing it for?

Which Adults? Which peers?

Pro-social Behaviours

Complete this using the information gathered during your ABCCD observations and Roots and Fruits activities. Remember your staff need to be more proactive at responding to pro-social behaviours, as that is how we begin to tackle default behaviours and negative feelings.

What does it look like when they are stable and displaying pro-social behaviours?

What are the small achievable behaviours we know they display, and we want to encourage them to display more? These should be specific to the pupil.

Walking inside the school building

Putting their hand up
Sitting at their carpet spot

Sharing a toy Playing with a peer

Sharing an activity with an adult

Starting their work/following instructions independently

Working for 5 minutes independently

Coming in off the playground

Finishing a task Sitting in assembly Eating in the canteen

These should be small specific and observable behaviours. I should be able to stand in the back of the room and see what is written here and observe the child display these behaviours. Nothing is open to interpretation or vague

Avoid:

Interacting with their peers

Engaged in learning

Working Being polite

All of these are not specific or observable and are open to interpretation or moralisation.



What do you want staff to say or do when they observe each of these positive behaviours? Strategies to The responses here should be specific to the behaviour listed opposite and every behaviour listed Respond needs a specific response to that behaviour rather than a collection of responses and again use the bullet points below ensure its specific and observable The strategies should be used as the direction for ALL staff to say or do something consistently. These should be specific to the child Script be clear about the words you want used Avoid vague undefined language Praise Encourage Remind Check in Direct These will not be understood or repeated the same by all staff Times Planned scripts Planned activities Who is doing what? When are they doing it? Where are they doing it? How long are they doing it for? Which Adults? Which peers? Difficult/Anxiety These should be the first signs things are not going well or when the child changes their behaviour from the ones listed above, or high anxiety behaviours where there is no imminent danger **Behaviours** Low level anxiety behaviours: Puts their equipment down Refuses to start their work Rocking on their chair poking peers Going under the table Putting equipment in their mouth Shouting out Refusing to share equipment Refusing to come into class Struggles to transition to the next topic Wandering around the room This section should capture/explain or identify the low-level behaviours that you want staff to notice and respond to High anxiety behaviours, where there is not imminent danger: Swearing Pushing Kicking Spitting Shouting Throwing objects What do you want staff to say or do when they observe these behaviours? Strategies to The strategies should be used as the direction for ALL staff to say or do consistently. These should be Respond specific to the child and non-negotiable The responses here are about diverting, distracting, re-engaging and encouraging the child to return to pro-social behaviours where we can then praise them and encourage them through positive recognition The responses here should be specific to the behaviour listed opposite and every behaviour listed needs a specific response to that behaviour rather than a collection of responses and again use the

bullet points below ensure its specific and observable.

Times

Planned scripts



1	ha a service
	Planned activities
	Who is doing what?
	When are they doing it?
	Where are they doing it?
	How long are they doing it for?
	Which Adults?
	Which peers?
Dangerous/Crisis	This box should be left empty if there are no dangerous behaviours.
Behaviours	The dangerous behaviours should be listed in terms of explaining the behaviour and the listing the
Bellaviours	harm to themselves, others or property.
	Punching windows – causing lacerations to wrists
	Attacking staff/peers – leading to hospitalisation
	Headbutting walls – leading to head wounds requiring hospitalisation
	Throwing computer screens – leading to new equipment needing to be purchased
	Using scissors to self-harm – ambulance needed
	Once these dangerous behaviours have been identified then we should aim to reduce the likelihood
	of this harm through auditing the safety of their classroom environment.
Strategies to	What do you want staff to say or do when they observe these behaviours?
_	The strategies should be used as the direction for ALL staff to say or do consistently. These should be
Respond	specific to the child and non-negotiable
	The responses here should be specific to the behaviour listed opposite and every behaviour listed
	needs a specific response to that behaviour rather than a collection of responses and again use the
	bullet points below ensure its specific and observable
	The responses here are about diverting, distracting, re-engaging and reducing the risk of harm
	Remove the other children
	Alert an identified member of staff
	Remove yourself to a safe distance away from the harm
	Times Planned seriets
	Planned scripts
	Planned activities
	Who is doing what?
	When are they doing it?
	Where are they doing it?
	How long are they doing it for?
	Which Adults?
	Which peers?
	If physical intervention is required to reduce the risk of harm to the child, staff or others, this must be
	clearly outlined in this document and signed by the parents/carers.
Debrief Notes	Post incident recovery and debrief measures
(Repair, Reflect,	What are structured conversations will they need, and who is best placed to have these. How long
Respond)	after an incident should these occur?
itespona)	Do you need any of the following;
	Feeling cards
	Puppets
	Symbols
	Sensory Toys
	Access to an outdoor space/calm zone
	A crunchy snack
	Any protective consequences put into place should have a link to this box in terms of the discussion
	you have of what support you will offer so they can have that freedom returned.
	Emotional recovery and reflect, repair and restore are two essential stages following any harmful
	behaviour.
	If it is considered that the student is unable to access this process then it must be accepted that they
	are unable to take any responsibility for their behaviour, therefore any negative response in the way
	of consequence or worse sanction or punishment would be unacceptable.
	p. consequence of worse sufficient of purishment would be undeceptable.